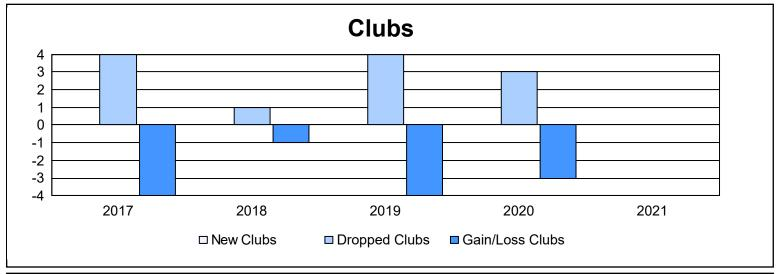
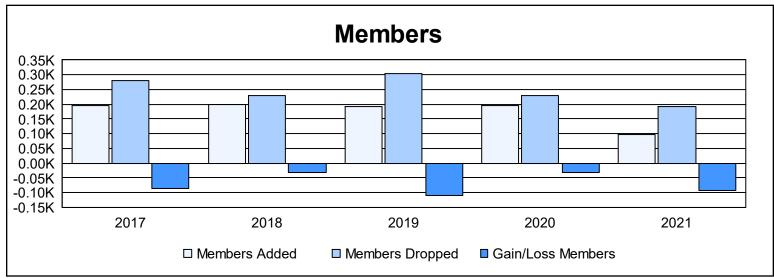
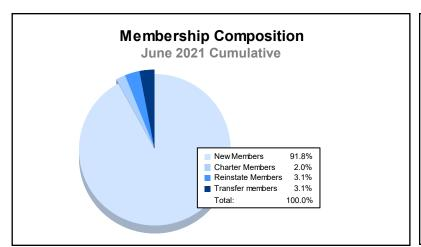
District 335 A

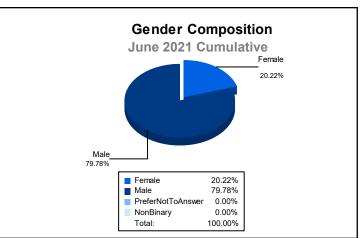
As of June 2021 Cumulative

Year	New Clubs	Dropped Clubs	Gain/ Loss Clubs	New Members	Charter Members	Reinstate Members	Transfer Members	Total Member Added	Total Members Dropped	Gain/ Loss Members
2016-2017	0	4	-4	174	0	6	14	194	280	-86
2017-2018	0	1	-1	193	0	5	0	198	231	-33
2018-2019	0	4	-4	161	0	7	25	193	304	-111
2019-2020	0	3	-3	189	0	7	1	197	229	-32
2020-2021	0	0	0	90	2	3	3	98	192	-94
Average	0	2	-2	161	0	6	9	176	247	-71









MBR0065 Page 2 of 2 8/17/2021 9:41:16AM